
HEXAGON PATIO BLOCK FORMS

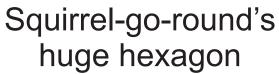














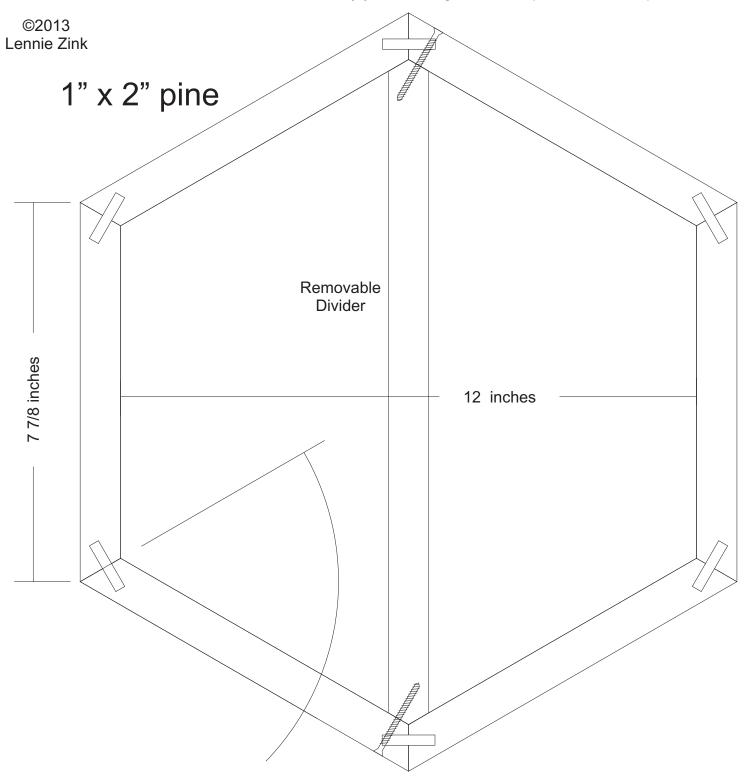
Bird feeder's huge hexagon





These forms are always at the ready when I decide to change or expand the walks. Forms are 3/4 x 1-1/2" deep but you can make them deeper. The center divider is removable or make several and leave it in as I did. Blocks are glued and painted. Wet them before use. Use a stiff mixture. Trowel cement into the forms, working the tool up and down to remove trapped air and force cement into corners. Finish with a smooth or notched trowel. I used both.

You can make wooden patterns for impressions. Many of the smooth blocks have tulip and leaf impressions on the underside. I have used this method for many years. <u>Designs or hand prints make a trip hazzard.</u>



60 degrees